Borrego Water District Board of Directors Regular Meeting April 26, 2022 @ 9:00 a.m. 806 Palm Canyon Drive Borrego Springs, CA 92004

COVID-19 UPDATE: The Borrego Water District Board of Directors meeting as scheduled in an electronic format. BWD will be providing public access to the Meeting thru electronic means only to minimize the spread of the COVID-19 virus, based upon direction from the California Department of Public Health, the California Governor's Office and the County Public Health Office. Anyone who wants to listen to or participate in the meeting is encouraged to observe the GO TO MEETING at:

Please join my meeting from your computer, tablet or smartphone.

https://meet.goto.com/708476581

You can also dial in using your phone.
United States: +1 (571) 317-3122

Access Code: 708-476-581

I. OPENING PROCEDURES -

- A. Call to Order
- B. Pledge of Allegiance
- C. Directors' Roll Call: President Dice, Vice President Baker, Directors Duncan, Johnson and Rosenboom
- **D.** Approval of Agenda
- E. Comments from the Public & Requests for Future Agenda Items (may be limited to 3 min)
- F. Comments from Directors
- G. Correspondence Received from the Public- None

II. ITEMS FOR BOARD CONSIDERATION AND POSSIBLE ACTION -

- A. CONSENT CALENDAR
 - 1. Resolution No. 2022-04-01 Virtual Meetings
- B. Emergency Sewer Pipeline Repairs Project SDG&E Energy Distribution Relocation G Poole
- C. Borrego Springs Subbasin Watermaster Board VERBAL D Duncan/K Dice/T Driscoll
 - 1. Update on Board Activities
 - 2. Update on Technical Advisory Committee Activities

III. BOARD COMMITTEE REPORTS, IF NEEDED STANDING:

A. Operations and Infrastructure: Duncan/Rosenboom

B. Budget and Audit: Dice/Rosenboom C. ACWA/JPIA insurance: Dice/Johnson

AGENDA: April 26, 2022

All Documents for public review on file with the District's secretary located at 806 Palm Canyon Drive, Borrego Springs CA 92004. Any public record provided to a majority of the Board of Directors less than 72 hours prior to the meeting, regarding any item on the open session portion of this agenda, is available for public inspection during normal business hours at the Office of the Board Secretary, located at 806 Palm Canyon Drive, Borrego Springs CA 92004.

The Borrego Springs Water District complies with the Americans with Disabilities Act. Persons with special needs should call Geoff Poole – Board Secretary at (760) 767 – 5806 at least 48 hours in advance of the start of this meeting, in order to enable the District to make reasonable arrangements to ensure accessibility.

If you challenge any action of the Board of Directors in court, you may be limited to raising only those issues you or someone else raised at the public hearing, or in written correspondence delivered to the Board of Directors (c/o the Board Secretary) at, or prior to, the public hearing.

AD HOC:

A. Prop 68: Baker/Johnson

B. Public Outreach: Dice/Johnson

C. Grants: Dice/Johnson

D. Cyber Security/Risk Management: Baker/Rosenboom E. Pilot Water Program/Developer's Policy: Baker/Duncan

F. Finance: Baker/Rosenboom

IV. MONTHLY FINANCIAL & OPERATIONS REPORTS

A. Financial Reports: March 2022

1. Tier 3 Revenue and BPA Acquisition Fund

B. Water and Wastewater Operations Report: March 2022

1. Wastewater Staff Report - Roy Martinez

C. Water Production/Use Records: March 2022

1. Operations Staff Report - Alan Asche

v. STAFF REPORTS - VERBAL

A. Administration - Diana Del Bono

1. Water Supply Pilot Program

i. Review Schedule – May 2022

ii. Correspondence from Architect on Importance of Program

B. General Manager – Geoff Poole

Construction Water Update

GM to attend ACWA in Sac starting May 2.

VI. CLOSED SESSION:

- A. Conference with Legal Counsel Potential Initiation of litigation pursuant to paragraph (4) of subdivision (d) of Section 54956.9: (One (1) potential case)
- B. Property Negotiations BWD and US Gypsum Corporation Property Negotiations Conference with Real Property Negotiators (Gov. Code §Section 54956.8) Property APN: 140-303-0900 & 140-303-1100, 150 acres Negotiating Parties: Geoff Poole, BWD General Manager and USG as potential buyer: Price and Terms of Payment Property Negotiations: Viking Ranch
- C. CLOSING PROCEDURE: The next Board Meeting is scheduled for 9:00 AM May 10, 2022, to be available online. See Board Agenda at BorregoWD.org for details, Agenda information available at least 72 hours before the meeting.

AGENDA: April 26, 2022

All Documents for public review on file with the District's secretary located at 806 Palm Canyon Drive, Borrego Springs CA 92004. Any public record provided to a majority of the Board of Directors less than 72 hours prior to the meeting, regarding any item on the open session portion of this agenda, is available for public inspection during normal business hours at the Office of the Board Secretary, located at 806 Palm Canyon Drive, Borrego Springs CA 92004.

The Borrego Springs Water District complies with the Americans with Disabilities Act. Persons with special needs should call Geoff Poole – Board Secretary at (760) 767 – 5806 at least 48 hours in advance of the start of this meeting, in order to enable the District to make reasonable arrangements to ensure accessibility.

If you challenge any action of the Board of Directors in court, you may be limited to raising only those issues you or someone else raised at the public hearing, or in written correspondence delivered to the Board of Directors (c/o the Board Secretary) at, or prior to, the public hearing.

BORREGO WATER DISTRICT BOARD OF DIRECTORS MEETING APRIL 26, 2022 AGENDA ITEM II.A

April 20, 2022

TO: Board of Directors

FROM: Geoffrey Poole, General Manager

SUBJECT: Consent Calendar

RECOMMENDED ACTION:

Review, change if needed and approve

ITEM EXPLANATION:

The Virtual Meeting Resolution 2022-04-01

NEXT STEPS

TBD

FISCAL IMPACT

TBD

ATTACHMENTS

1. Virtual Resolution 2022-04-01

RESOLUTION NO. 2022-04-01

A RESOLUTION OF THE BOARD OF DIRECTORS OF THE BORREGO WATER DISTRICT AUTHORIZING VIRTUAL BOARD AND COMMITTEE MEETINGS PURSUANT TO AB 361

WHEREAS, the Borrego Water District ("District") is committed to preserving and nurturing public access and participation in meetings of the Board of Directors; and

WHEREAS, all meetings of the District's legislative bodies are open and public, as required by the Ralph M. Brown Act (Cal. Gov. Code 54950 - 54963), so that any member of the public may attend and participate in the District's meetings; and

WHEREAS, starting in March 2020, in response to the spread of COVID-19 in the State of California, the Governor issued a number of executive orders aimed at containing the COVID-19 virus; and

WHEREAS, among other things, these orders waived certain requirements of the Brown Act to allow legislative bodies to meet virtually; and

WHEREAS, pursuant to the Governor's executive orders, the District has been holding virtual meetings during the pandemic in the interest of protecting the health and safety of the public, District staff and Directors; and

WHEREAS, the Governor's executive order related to the suspension of certain provisions of the Brown Act expires on September 30, 2021; and

WHEREAS, on September 16, 2021 the Governor signed AB 361 (in effect as of October 1, 2021 – Government Code Section 54953(e)), which allows legislative bodies to meet virtually provided there is a state of emergency, and either (1) state or local officials have imposed or recommended measures to promote social distancing; or (2) the legislative body determines by majority vote that meeting in person would present imminent risks to the health and safety of attendees; and

WHEREAS, such conditions now exist in the District, specifically, a state of emergency has been proclaimed related to COVID-19, state or local officials are recommending measures to promote social distancing, and because of the ongoing threat of COVID-19, meeting in person would present imminent risks to the health and safety of attendees;

NOW, THEREFORE, BE IT RESOLVED THE BOARD OF DIRECTORS OF THE BORREGO WATER DISTRICT DOES HEREBY RESOLVE AS FOLLOWS:

Section 1. <u>Recitals</u>. The Recitals set forth above are true and correct and are incorporated into this Resolution by this reference.

Section 2. Remote Teleconference Meetings: Consistent with the provisions of Government Code Section 54953(e), the Board of Directors finds and determines that (1) a state of emergency related to COVID-19 is currently in effect; (2) state or local officials have recommended measures to promote social distancing in connection with COVID-19; and (3) due to the COVID-19 emergency, meeting in person would present imminent risks to the health and safety of attendees. Based on such facts, findings and determinations, the Board authorizes staff to conduct remote teleconference meetings of the Board of Directors, including Committee meetings, under the provisions of Government Code Section 54953(e).

Section 3. <u>Effective Date of Resolution</u>. This Resolution shall take effect upon adoption and shall be effective for 30 days unless earlier extended by a majority vote of the Board of Directors in accordance with Section 4 of this Resolution.

Section 4. Extension by Motion. The Board of Directors may extend the application of this Resolution by motion and majority vote by up to 30 days at a time, provided that it makes all necessary findings consistent with and pursuant to the requirements of Section 54953(e)(3).

PASSED AND ADOPTED by the Board of Directors of the Borrego Water District this 22nd day of April 26, 2022.

Kathy Dice President Of The Board Of Directors Of The Borrego Water District
ATTEST:
Dave Duncan Secretary Of The Board Of Directors Of The Borrego Water District

I, Dave Duncan, Secretary of the Board of Directors of the Borrego Water District, do hereby certify that the foregoing resolution was duly adopted by the Board of Directors of said District at a Special Meeting held on the 26nd day of April, 2022 and that it was so adopted by the following vote:

AYES:
NOES:
ABSENT:
ABSTAIN:
STATE OF CALIFORNIA
)
)
ss.
COUNTY OF SAN DIEGO

Dave Duncan Secretary of the Board of Directors Of Borrego Water District

BORREGO WATER DISTRICT BOARD OF DIRECTORS MEETING APRIL 26, 2022 AGENDA ITEM II.B

April 20, 2022

TO: Board of Directors

FROM: Geoffrey Poole, General Manager/David Dale, PE District Engineer

SUBJECT: Emergency Sewer Pipeline Repairs Project – SDG&E Energy Distribution Relocation

RECOMMENDED ACTION:

Receive Staff Report and approve General Manager to pay SDG&E an amount of \$30,551 to relocate certain underground power lines.

ITEM EXPLANATION:

The existing 18-inch diameter gravity sewer pipeline near the intersection of Borrego Springs Road and Yaqui Pass Road was replaced with a new 12-inch diameter gravity sewer pipeline. It was determined that the best route of the proposed sewer pipeline is on the south side of Borrego Springs Road due to conflicting utilities on the north side of the road.

The primary purpose of the project was for a more reliable sewer collection system and reduction of sewer odors inside the La Casa Del Zorro Development. The project included approximately 1,700 feet of 12-inch gravity sewer pipeline and sewer manholes. The project reduced the hydrogen sulfide gas in the area of the LCDZ by bypassing and separating the district sewer flow from the development sewer.

It was determined during the installation of the new 12-inch diameter pipe that there were (2) 4-inch diameter SDG&E electrical conduits that were in direct conflict with the new gravity sewer pipe. The gravity pipe vertical location could not be modified. The new 12-inch gravity pipe was installed directly on top of the SDG&E conduits. To mitigate this issue, the SDG&E conduits must be relocated.

SDG&E was contacted by staff to convey the problem. It was determined that SDG&E would relocate the conduits at the district's expense. SDG&E has

now designed the project. The next step is the district will forward a check to SDG&E in the amount of \$30,551 to proceed. The district will install the conduits, and SDG&E will provide the wire and labor to install the wire and appurtenances.

NEXT STEPS

Upon approval, a check will be sent to SDG&E in the amount of \$30,551.

FISCAL IMPACT

\$35,000.00

ATTACHMENTS





Project # 300000449372 Job # 300000450313

2/8/2022

Borrego Water District 3845 Yaqui Pass Rd Borrego Springs, CA 92004

Dear Borrego Water District:

Subject: 3845 Yaqui Pass Rd

The energy distribution requirements package for your project is now complete and ready for your review. Please respond as soon as possible if you have inquiries about the information or attached *Cost Summary*. Once you have accepted the terms of the information below by signing and returning the attached contracts, no further changes will be allowed. If you have any questions regarding these selections, please contact me to discuss further. To avoid delays, please return all documents electronically as originally sent to you. Payment can be made in person at a branch office or sent to the mailing address below (with your "Payment Remittance"):

Customer Payment Services – CP11W1 San Diego Gas & Electric P.O. Box 129831 San Diego, CA 92112-9831

SDG&E will take no further action on your project until the items outlined below are received and all required easements are obtained (*if applicable*).

Expedited Payment: Overnight Delivery Details: SDG&E Customer Payment Services 8335 Century Park Court, CP11W1 San Diego, CA 92123-1576

Documents	Status
Customer Payment Remittance/Payment	Required
ESigned original contract(s)	Not Required
Completed W-9 Request for Taxpayer Identification Number**	Not Required

^{*}Please note: Name on payment check, contracts and the W-9 Request must match to properly process any future refunds.

See detailed information and requirements and specifications in the following pages:

^{**}Underground and Gas jobs only

The final design and costs reflect your selected options:

Design By:	□ Utility	☐ Applicant	
Electric Installation By:	☑ Utility	☐ Applicant	
Electric Payment Option:	☐ Refundable	☐ Non-Refundable Discount Option	⊠ N/A

CONSTRUCTION ORDER STATUS ☑ PENDING

When you have been notified by SDG&E that your construction order(s) has been issued, please refer to the list below for next steps. Please call 760-432-5805 (Northern Projects) to arrange a preconstruction meeting or to discuss construction-related questions.

After you've been notified that the construction order has been issued:

- ✓ Call our Construction Department at 760-432-5805 (Northern Projects) to arrange a preconstruction meeting;
- ✓ Ask our Inspector any questions you may have prior to the start of your excavation;
- ✓ Contact Underground Service Alert see Special Excavation Note; and,
- ✓ Notify our Inspector at least 48 hours prior to having your trench ready.

To effectively schedule your work, an SDG&E Inspector is required to inspect your work at the following stages, and you will need to call 760-432-5805 (Northern Projects) as each stage is ready:

- > Trenching > Inspection
- ➤ Conduit installation and mandrelling > Inspection
- ➤ Backfill and compaction > *Inspection*
- > Substructure installation > Inspection
- ➤ Completion stage > Final inspection

Your responsibility for trenching includes all final street and sidewalk repair per the Authority Having Jurisdiction (AHJ) standards. Please check with the appropriate authority on requirements for paver, brick, sidewalk and street final repairs.

SITE ACCESS

SDG&E must have line truck access to gas and electric facilities for the purpose of installation, reading, testing, inspection, maintenance and emergencies (refer to SDG&E Service Standards and Guide).

Security gates that prevent 24-hour access to electric and gas facilities for SDG&E and emergency agencies pose a safety hazard. If an electrically operated security gate is to be installed, you are responsible for installing a Schlage VTQP Quad Section cylinder in a key switch wired to your gate controller. You should contact the fire department that services your area to obtain their requirements. Also, you are required to provide a means of opening the gate from the inside without the use of a vehicle to activate the controller. This may require the installation of an additional key switch inside the gate if there is not an unsecured switch available for SDG&E and fire department use. The service will

not be energized or meters set until this requirement is met. Preventing immediate, direct access to our facilities in an emergency could cause the loss of life and/or property.

COSTS

All costs and offers quoted in this document shall expire at the end of the business day on 5/8/2022. If business negotiations are not completed, or if you request revised costs after that date, an engineering fee may be required. Also, please understand that SDG&E is subject to California Public Utilities Commission decisions – any changes directed by the Commission can affect the quotes.

All specifications and cost calculations are based upon SDG&E's filed Tariffs, SDG&E's internal costs and all applicable governmental or regulatory statutes, regulations, codes and rules. Should any change impact these cost calculations, your costs will be subject to any resulting increase or decrease. The costs quoted in this letter include a cost component to cover the Utility's estimated liability for State and Federal Income Tax.

Any work you perform for SDG&E for which you are reimbursed may be reportable to the IRS on Form 1099-MISC. Please complete the enclosed W-9 Request for Taxpayer Identification Number and Certification, and return with the signed agreements. The name on the W-9 Request must match the name on the signed agreements to be processed.

If you cancel your request, SDG&E will retain a portion of the original payment – this represents SDG&E's expense for processing your request. The remaining amount, if any, will be refunded to you.

METER SET REQUIREMENTS

As a reminder, the following must be completed prior to any meter set:

- ✓ Your work must be completed and accepted, and SDG&E's portion of the work must be completed.
- ✓ Address(es) we have on record and your permit must match. The addresses must be permanently affixed.
- ✓ Streets within your project must be identified with permanent or temporary street signs.
- ✓ An application for service must be requested by contacting SDG&E Customer Contact Center at 1-800-411-SDGE (7343).

ONLINE PORTAL & CONTACT INFORMATION

Did you know you can access your Planner's contact information and track the progress of your project on the new <u>SDG&E Builder Services Portal?</u> Visit <u>sdge.com/builder-portal</u> and have your Project #: 300000449372 and Access Code: 090719.

We appreciate your business and hope you are very satisfied with our service. If I may be of further assistance or should you have any non-construction-related questions (easements, charges, etc.), please call me or your Project Support Coordinator at the number below. Our office hours are 7:00 a.m. to 4:00 p.m., Monday through Friday. For additional information, visit sdge.com/builder-services.

Sincerely,

Andrea Persing

Cost Summary

Yaqui Pass Rd UG Relocation		Project # Job #	300000449372 300000450313
Costs Amount Due Utility – Electric	Base \$25,501	Tax \$6,519	Total \$32,020
Credits Engineering Fee Credit	(1,469)		(1,469)
Total Credits Total			(\$1,469) \$ 30,551

SAN DIEGO GAS AND ELECTRIC CONSTRUCTION ORDER FACE SHEET

ISTR WR	K ORDR : 42	76754	PROJ	NOTIF: 3000	00449372	JOB NO	OTIF: 300000	450313	NOTIF TYPE	: DN	NOTIF NAME	E : Yaqui Pas	s Rd UG Rele	ocation	NOTIF	STATUS : O	SNO IP
OCATION : 3845 Yaqui Pass Rd			CITY: BR				THOMAS BROTHERS: 1099-F1						WORK CENTER : CEDU_NRE				
	D BY : Erica J				PHON	E : 858636576	5		DATE ISSUEI	o :							
PROJECT	MGR : Andre	ea Persing C	USTOME	R		2-2-22									COME	30 JOB : N	
WORK REQ#	RULE	OPT	BILL CODE	ORDER TYPE	QTY	BUDGET	BUDGET %		BILLABLE	% 	DEPREC CREDIT	NET CAPITAL	TOTAL O&M	BILLABLE O&M	%	NET O&M	CAL TRANS %
0001	NA	D	X	67	0	22225.3	100.0	25501	25501	100.0	0	0	0	0	0.0	0	0.0
						TOTAL	100.0	25501	25501	100.0	0	0	0	0	0.0	0	0.0
SCHED S	TART DATE							COMPLET	ED/APPROVE	D BY:				DATE:			
JOINT CO	NSTRUCTIO										OR DESIGN :						
GAS : N TELCO : N			TELCO ENG:				PHONE: 00	00000000									
MPOE : N CATV : N COMMEN			CATV ENG :				PHONE: 00										
PERMITS	F-WAY REQU REQUIRED : CONTROL R ITS :	JIRED : N : N EQ : N		INFO : AGENCY : PLAN NO	:		S	TREET RES	URFACE MORA	ATORIUM	: CUSTO	OMER OUTA	GE REQUIR	ED :			
EXISTING	FACILITIES	INSTALLEI	D ON : 2243530														
						red consti											
JOB NOT		JOB T		JOB NAM					ESIGN #		PROJ NOTIF		ORK ORDEF				

Χ

Χ

ALL N/A

02/02/2022 07:01:36			SAN DIEGO GAS AND CONSTRUCTION ORDE	PAGE NO 2		
MSTR WRK ORDR : 4276754	PROJ NOTIF : 300000449372	JOB NOTIF : 300000450313	NOTIF TYPE : DN	NOTIF NAME : Yaqui Pass Rd UG Relocation	NOTIF STATUS : OSNO IP	
STANDARD CO	ONSTRUCTION NOTES			SPECIFIC CONSTRUCTION NOTES		
STAKED BY	CUSTOMER					
				NO CONSTRUCTION NOTES FO	OUND	
UNLESS OTHERW	ISE NOTED, ALL TERMINATIONS C	F PRIMARY CONDUIT RUNS AND	1			
SECONDARY CON	IDUIT RUNS OTHER THAN 2" IN AB	OVE GROUND PADS WILL BE				
MADE WITH 36" RA	ADIUS 90 DEGREE BENDS.TERMIN	IATION OF 2" SECONDARY				
CONDUIT RUNS IN	N ABOVE GROUND PADS WILL BE I	MADE WITH 24" RADIUS 90				
DEGREE BENDS. /	ALL HORIZONTAL BENDS WILL BE	MADE 25' RADIUS SWEEPS				
UNLESS OTHERW	ISE NOTED. STANDARD CONDUIT	BENDS TO BE USED. THE MINIMU	JM			
TERMINATION FOI	R ANY SERVICE CONDUIT IS A 24"	RADIUS 90 DEGREE BEND.				
UNLESS OTHER	WISE NOTED, IF SERVICES ARE N	OT INSTALLED WITH THE				
MAIN SYSTEM, INS	STALL CONDUIT STUBS FROM PAD	OS AND HANDHOLES TO				
P/L. ALL STUBS RE	EQUIRE CONDUIT STUB AND BALL	. MARKERS PER UG				
STANDARD 3377.	SERVICE STUBS TO BE					
APPLICANT NOTES						
IN THE EVENT	OF CONFLICT BETWEEN THIS DR	AWING AND THE GENERAL CONI	DITIONS,			
THE GENERAL CO	ONDITIONS SHALL TAKE PRECEDE	NCE. A COMPLETE SET OF UTILI	TY			
CONSTRUCTION	SPECIFICATIONS IS AVAILABLE OF	N REQUEST.				
CHECK CONFI	LICTS IN AREA PRIOR TO ANY EXC	CAVATION. CALL 'USA' AT				
1-800-422-4133 48	HOURS IN ADVANCE OF ANY GRA	ADING OR EXCAVATION				

IN THE VICINITY OF SDGE FACILITIES. IT IS NECESSARY TO OBTAIN AN EXCAVATION PERMIT FROM THE LOCAL AUTHORITY.

AFTER NOTIFICATION, THAT CONSTRUCTION CAN PROCEED, PHONE NOTIFICATION 48 HOURS PRIOR TO THE START OF CONSTRUCTION MUST BE MADE TO THAT CONSTRUCTION DEPARTMENT AT THE DISTRICT PHONE NUMBER INDICATED ON THE PREVIOUS PAGE.

FOR INSPECTION OF YOUR INSTALLATION AND ANY FIELD CHANGES PHONE SDGE INSPECTOR AT THE DISTRICT OPERATING CENTER.

X PRECONSTRUCTION CONFERENCE WITH DISTRICT OPERATING DEPARTMENT REQUIRED

-X -	TRENCH FOOTAGE - APPLICANT: _	ALL	SDGE: _	N/A
	GAS WORK ORDER IS APPLICANT IN	ISTALLATION.	WO#	

VICINITY MAP NO SCALE 1099 F1

NOTES

CUSTOMER IS RESPONSIBLE FOR:
*TRENCH, EXCAVATION AND BACKFILL

*CONDUIT (INCLUDING REDUCERS & ADAPTERS AT HANDHOLES)
*SUBSTRUCTURES

*CONCRETE/SIDEWALK BREAK & REPAIR *RETAINING WALLS

MAINTAIN A MINIMUM OF 5' WHEN PARALLELING WET UTILITIES 6" WHEN CROSSING

STANDARD CONDUIT BENDS TO BE USED:

	CONDUIT BENDS	(EXCEPT CP)	CP BENDS
	PRIMARY	SECONDARY	
2" 3" 4" 5"	36", 90 DEGREE BEND 36", 90 DEGREE BEND 36", 90 DEGREE BEND 36", 90 DEGREE BEND	24", 90 DEGREE BEND 36", 90 DEGREE BEND 36", 90 DEGREE BEND 36", 90 DEGREE BEND	24", 90 DEGREE BEND 36", 90 DEGREE BEND 48", 90 DEGREE BEND 48", 90 DEGREE BEND

*ALL HORIZONTAL BENDS WILL BE MADE WITH 25 FOOT RADIUS SWEEPS AS PER STD. PG.3374 UNLESS OTHERWISE

IT IS THE CUSTOMER'S RESPONSIBILITY TO PROVIDE TRENCH AND CONDUIT TO THE ENERGIZED SOURCE. EMPTY CONDUIT STUBS ARE INSTALLED FOR THE FUTURE USE OF THE UTILITY. IF THE STUB IS UNUSABLE, THE CUSTOMER MAY CLEAN OR REPAIR THE STUB, OTHERWISE, INSTALL NEW TRENCH AND CONDUIT TO THE SOURCE.

24 HOUR LINE TRUCK ACCESS TO SDG&E DISTRIBUTION AND SERVICE FACILITIES REQUIRED.

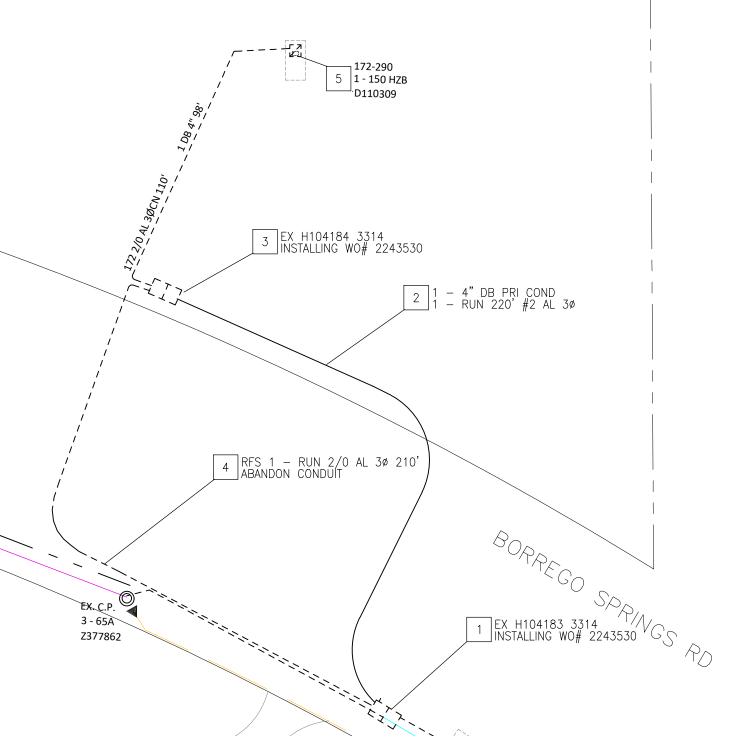
CUSTOMER IS RESPONSIBLE TO PROVIDE ALL RED STUB MARKERS AND THE BURIED BALL MARKERS AT EACH SERVICE STUB LOCATION.

CUSTOMER REP: BORREGO WATER DISTRICT PHONE: (760) 554-3418

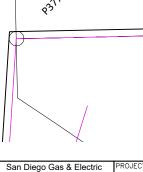
SDG&E CUSTOMER PROJECT PLANNER: ANDREA PERSING PHONE: (760) 480-7729

YAQUI PASS

UNDERGROUND PRIMARY RELOCATION **BORREGO SPRINGS**









[San Diego Gas & Electric Design & Construction Management
	PROJECT MGR/PLANNER NAME & PHONE: ANDREA PERSING (760) 480-7729
na l	DESIGNED BY: ERICA JORDAN
ng ig!	REVIEWED BY:

ctric	PROJECT NOTIFICATION #	
gement	30000449372	
	JOB NOTIFICATION #	
DNE:	300000450313	
	DATE: 02/01/2021	
	SHEET	FCO
	UD01	

Copyright 2003 San Diego Gas & Electric Company. All rights reserved. Removal of this copyright notice without permission is not permitted under law.

04/15/2022 08:53:56 SAN DIEGO GAS AND ELECTRIC

PAGE NO CONSTRUCTION ORDER - CUSTOMER COPY DESIGN NUMBER: 80497272

STATUS: OSNO IP PROJ NOTIF: 300000449372 JOB NOTIF:300000450313 JOB TYPE:DN-UD MCU ORDER#: 4276754

DESIGN DESCRIPTION: YAOUI PASS RD UG RELOCATION

START DT: 01/30/2022 END DT: 09/30/2022 JOB NAME: Yaqui Pass Rd UG Relocation NO. OF LOCATIONS:

3845 Yaqui Pass Rd LOCATION: ADDRESS:

DISTRICT:NRE CITY: BR MAIN WORK CENTER: CPD NORTHEAST ELEC UG THOMAS BROS:1099-F1

EXISTING FACILITIES INSTALLED ON: 2243530

T.OC 001

COMPLETED

CUSTOMER CONTACT: Borrego Water District PHONE: 760-554-3418 RELATED JOB NOTIFICATION:

DESIGNED BY: Jordan Erica PHONE: 8586365765 DATE ISSUED:

JOB COORD: SCAMPO PHONE: PROJ MGR: Persing Andrea PHONE: 7604807729

ONE-WAY TRAVEL TIME: 1.0000 YARD TIME: 1.2000 TRAVEL YARD FACTOR: 0.6667

LOCATION DESCRIPTION: Location 0001 DISTRICT: NRE LOCATION 1 OF 5

☐ FNFRGIZED

ACCT OTY ACT WRK MAT STAN INST/APP UM OTY RSP RSP WRK FUN CU ID STOCK DESCRIPTION ROD TRMT PAGE BY DATE

NO DESIGN UNITS FOR THIS LOCATION

WRK FUN FAC CODE DESC EXIST TAG : NEW TAG:

		CONTENTED		COLLEGIED	_ DIVERGIBEE	
AS-BUII	T RECORDI	ED BY:	DATE:	MATERIAL	CHECK BY:	DATE:

DARTIALLY COMPLETED

04/15/2022 08:53:56 SAN DIEGO GAS AND ELECTRIC CONSTRUCTION ORDER - CUSTOMER COPY

CONSTRUCTION ORDER - CUSTOMER COPY DESIGN NUMBER: 80497272

PAGE NO

WORK ORDER: PROJ NOTIF:300000449372 JOB NOTIF:300000450313 JOB TYPE:DN-UD JOB NAME:Yaqui Pass Rd UG Relocation

DESIGN DESCRIPTION: YAQUI PASS RD UG RELOCATION

STATUS:OSNO IP DESIGNED BY: Jordan Erica PHONE: 8586365765

LOCATION: 0002 LOCATION DESCRIPTION: Location 0002 DISTRICT: NRE NO. OF LOCATIONS: 2 OF 5

WRK FUN	CU ID	STOCK	DESCRIPTION	QTY RQD	UM	ACT QTY		MAT RSP	ACCT TRMT	STAN PAGE	INST/APP BY	DATE
I-N-S	1DB4-P	S249710	1-4 IN DB CONDUIT PRI CONDUIT, 4" DIAMETER, PVC, DB-100, 20FT	215 215	FT FT		С	С		3373.1		
I-N-S	TR/C-P		PRIMARY CUSTOMER TRENCH DESIGN ONLY-PRI, SEC, GAS ONLY TRNCH BY	215 215	FT FT		С	С		3370.1		
I-N-S I-N-S	SHD—C 1DB4-B	S322082	SHADE TRENCH WITH SAND - CUSTOMER 1-4 IN DB 90 D 36 IN R BEND PRI ELBOW 4 INCH DIRECT BURIAL SCH 100	215 1 1	FT EA EA		C C	C		D7403 3373.2		

WRK FUN FAC CODE DESC EXIST TAG: NEW TAG:

H104183

LOC 002 COMPLETED PARTIALLY COMPLETED ENERGIZED

AS-BUILT RECORDED BY: _____ DATE: ____ MATERIAL CHECK BY: ____ DATE: ____

04/15/2022 08:53:56 SAN DIEGO GAS AND ELECTRIC PAGE NO 3
CONSTRUCTION ORDER - CUSTOMER COPY DESIGN NUMBER: 8049

CONSTRUCTION ORDER - CUSTOMER COPY

DESIGN NUMBER: 80497272

WORK ORDER:

PROJ NOTIF:300000449372 JOB NOTIF:300000450313 JOB TYPE:DN-UD JOB NAME:Yaqui Pass Rd UG Relocation

DESIGN DESCRIPTION: YAOUI PASS RD UG RELOCATION

STATUS:OSNO IP DESIGNED BY: Jordan Erica PHONE: 8586365765

LOCATION: 0003 LOCATION DESCRIPTION: Location 0003 DISTRICT: NRE NO. OF LOCATIONS: 3 OF 5

OTY ACT WRK MAT ACCT STAN INST/APP WRK FUN CU ID STOCK DESCRIPTION RQD UM QTY RSP RSP TRMT PAGE BY DATE

NO DESIGN UNITS FOR THIS LOCATION

WRK FUN FAC CODE DESC EXIST TAG: NEW TAG:

TOC 003	COMPLETED	☐ PARTIALLY	COMPLETED ENERGIZED	
AS-BUILT	RECORDED BY:	DATE:	MATERIAL CHECK BY:	DATE:

04/15/2022 08:53:56 SAN DIEGO GAS AND ELECTRIC

CONSTRUCTION ORDER - CUSTOMER COPY

DESIGN NUMBER: 80497272

WORK ORDER:

PROJ NOTIF:300000449372 JOB NOTIF:300000450313 JOB TYPE:DN-UD JOB NAME:Yaqui Pass Rd UG Relocation

DESIGN DESCRIPTION: YAQUI PASS RD UG RELOCATION

STATUS:OSNO IP

DESIGNED BY: Jordan Erica

PAGE NO 4

DESIGN NUMBER: 80497272

DESIGN PHONE: 8586365765

LOCATION: 0004 LOCATION DESCRIPTION: Location 0004 DISTRICT: NRE NO. OF LOCATIONS: 4 OF 5

OTY ACT WRK MAT ACCT STAN INST/APP WRK FUN CU ID STOCK DESCRIPTION RQD UM OTY RSP RSP TRMT PAGE BY DATE

NO DESIGN UNITS FOR THIS LOCATION

WRK FUN FAC CODE DESC EXIST TAG: NEW TAG:

LOC 004 COMPLETED PARTIALLY COMPLETED ENERGIZED

AS-BUILT RECORDED BY: _____ DATE: ____ MATERIAL CHECK BY: _____ DATE: _____

04/15/2022 08:53:56 SAN DIEGO GAS AND ELECTRIC PAGE NO CONSTRUCTION ORDER - CUSTOMER COPY DESIGN NUMBER: 80497272

WORK ORDER: PROJ NOTIF:300000449372 JOB NOTIF:300000450313 JOB TYPE:DN-UD JOB NAME:Yaqui Pass Rd UG Relocation DESIGN DESCRIPTION: YAOUI PASS RD UG RELOCATION

PHONE: 8586365765 STATUS:OSNO IP DESIGNED BY: Jordan Erica

LOCATION: 0005 LOCATION DESCRIPTION: Location 0005 DISTRICT: NRE NO. OF LOCATIONS: 5 OF 5

OTY ACT WRK MAT ACCT STAN INST/APP WRK FUN CU ID STOCK DESCRIPTION RQD UM QTY RSP RSP TRMT PAGE BY DATE

NO DESIGN UNITS FOR THIS LOCATION

WRK FUN FAC CODE DESC EXIST TAG : NEW TAG:

LOC	005	COMPLETED	☐ PARTIALLY COMPLETE	D	ENERGIZEI)	
AS-BU	ILT RECORD	ED BY:	DATE:	MATERIAL	CHECK BY:		DATE:

BORREGO WATER DISTRICT BOARD OF DIRECTORS MEETING APRIL 26, 2022 AGENDA ITEM II. C. 1 & 2

April 20, 2022

TO: Board of Directors

FROM: Geoffrey Poole, General Manager

SUBJECT: Borrego Springs Subbasin Watermaster Board - VERBAL D Duncan/K Dice

1. Update on Board Activities

2. Update on Technical Advisory Committee Activities - T Driscoll

RECOMMENDED ACTION:

Receive Verbal Report from Representatives

ITEM EXPLANATION:

VERBAL REPORT

FISCAL IMPACT:

TBD

NEXT STEPS:

TBD

ATTACHMENTS:

1. None

ADMIN STAFF REPORT ATTACHMENT EMAIL FROM LOCAL ARCHITECT RE: WATER SUPPY FOR SMALL DEVELOPMENT

FW: Small Development Program

Sat 4/23/2022 7:58 AM

From: Joseph Sanford <sanfordsolu ons@gmail.com>

To Geoff and the Board:

Thank you for taking me the other day to educate me on the boundaries of the Water District and of the existence of your Small Development Program.

I am an Architect who has been coming to the Borrego are since about 1985. I've always wanted to at least spend winters here and maybe live here up to 8 months during the year. I'm finally able to do this in my life and am excited about being part of such a great community.

However, as an Architect and very small developer, it is obvious to me that growth in Borrego has been severely lacking for a number of years. And you can see the effects of this all over town, if you know what to look for. This lack of growth is not a good thing for any community, as it affects everything from retaining exis ng popula on, work opportuni es for local children to attain, fire and medical services, district appor onments for public funds for schools and libraries, and just an overall sense of op mism on the part of every ci zen. It is a truism being manifested all over our country now that if a town is not growing and renewing itself constantly, however slowly, then it is dying slowly-perhaps too slowly to recognize, but dying nonetheless.

On the other hand, I have asked, and researched, to find that there is a serious interest in Borrego from many people of varied backgrounds and economic levels, who love the loca on and the low-key vibe present here. Several businesses have changed hands recently because they see this, and realtors report heightened interest in land and home purchases. If recognized and leveraged properly with wisdom, responsible growth is possible.

The main issue that has been reported to me is that the exis ng home inventory has been mostly absorbed over the last two years (thanks to Covid) and what's left is not very attrac ve to the current seekers. It is apparent that the amount of interest in buying and living here, whether for full- me, vaca on, or second-home buyers, far outstrips the available (attrac ve) inventory. But if there is no hope of new inventory, that will become common knowledge and they will stop seeking to move here.

As a small developer, I have solu ons for this issue, in that I know how to offer product for sale here which targets both ends of the market:

- 1) Small homes of attractive design which targets the younger crowd who are willing to telecommute and live here mostly full-time at prices less that commensurate houses on the Westside, and
- 2) Small but effectively and efficiently designed basic housing for worker-level families who would love to live here but cannot afford to do so presently.

Both of these demographics would add revenue and tax base to the town as well as renewed interest in the town.

I have been researching this area with these two programs in mind for several months now. I feel it is possible, but it won't be easy, due to current supply-chain issues and lack of labor. But again, I feel I may have a real workaround for containing costs impacted by these issues.

It is certainly a possibility that if a product is offered which is popular, that the absorption rate could go as high as 10 units a year, or so. As the Board considers options in the future, a number of 50 EDUs would give at least the capacity for 4-5 years of slow growth before the allocations ran out. This would give the town a new sense of life and perhaps start growth in other industries and receive attention for public infrastructure

So, the reason for this long missive, is to say that it does not give confidence to a person like myself to even try to solve a housing issue here if there is some sort of low-count, artificial and restrictive allocation program in place which does not automatically allow the right to hook up to the existing infrastructure to build these homes. The cost of setting up these systems, marketing them, and maintaining them, is too high to risk them not being able to go forward due to an arbitrary allocation cap which does not allow for real growth.

I hope this finds you all receptive to my thoughts and questions. I want to do a good thing in a responsible way, but need to know that it won't be cut off at the pockets through artificial political means.

Thank you for reading this very long email. Please let me know how I can be part of the solution for a better, healthier, Borrego.

Sincerely,

Joseph Sanford, Architect 206-310-3373

--

Joseph Sanford, Architect 206-310-3373

ITEM IV.A Financial Reports March 2022





TREASURER'S REPORT March 2022

					% of Portfolio			
	Bank	Carrying		Fair	Current	Rate of	Maturity	Valuation
	Balance	Value		Value	Actual	Interest		Source
Cash and Cash Equivalents:								
Demand Accounts at CVB/LAIF								
General Account/Petty Cash	\$ 4,660,604	\$ 4,504,174	\$	4,504,174	54.64%	0.00%	N/A	CVB
Payroll Account	\$ 83,246	\$ 84,880	\$	84,880	1.03%	0.00%	N/A	CVB
2021 Bond Funds	\$ 1,586,816	\$ 1,586,816	\$	1,586,816	19.25%	0.00%	N/A	CVB
LAIF	\$ 2,067,424	\$ 2,067,424	\$	2,067,424	25.08%	0.22%	N/A	LAIF
Total Cash and Cash Equivalents	\$ 8,398,090	\$ 8,243,293	\$	8,243,293	<u>100.00%</u>			
Facilities District No. 2017-1A-B								
Special Tax Bond- Rams Hill -US BANK	\$ 291,798	\$ 291,798	\$	291,798				
Total Cash,Cash Equivalents & Investments	\$ 8,689,888	\$ 8,535,092	\$	8,535,092				

Cash and investments conform to the District's Investment Policy statement filed with the Board of Directors on June 09, 2020 Cash, investments and future cash flows are sufficient to meet the needs of the District for the next six months.

Sources of valuations are CVB Bank, LAIF and US Trust Bank.

Jessica Clabaugh, Finance Officer



Borrego Water District Operating Budget Analysis 03/01 to 03/31/22

03/01 to 03/31/22					
	Budgeted FY2022	Actual Mar FY2022	Projected Mar FY2022		Year to Date FY2022
INCOME					
RATE REVENUE					
Water Rates Revenues					
Commodity Rates					
Residential	1,444,114	99,501	72,930		1,107,142
Commercial	704,908	51,199	35,599		470,153
Irrigation	322,038	21,629	16,263		333,375
Total Commodity	2,471,060	172,330	124,801	-	1,910,670
Non-Commodity Charges					-
Base Meter Charges	1,332,062	109,330	111,005		979,683
New Meter/Connection	5,000	-	400		5,789
New Water Supply (Pilot Program)	-	11,823	-		27,910
Backflow Testing/Install	5,215	2,565	-		2,615
Bulk Water Sales	2,583	9,553	220		16,530
Total Non-Commodity	1,344,860	133,271	111,625	-	1,032,528
Total Water Rate Revenues	3,815,920	305,601	236,427		2,943,198
Sewer Rates					
TCS Holder Fees (SA2)	151,602	16,561	12,633		163,121
TCS User Fees (SA2)	120,595	10,364	10,050		88,089
RH Sewer User Fees (ID1)	152,354	13,357	12,696		115,729
Sewer User Fees (ID5)	172,455	15,063	14,371	_	130,503
Total Sewer Rates	597,006	55,345	49,750		497,442
Availability Charges Collected thru Tax Roll					
ID1 - Water/Sewer/Flood Standby	85,000	693	20,458		58,656
ID3/ID4 - Water Standby	110,000	3,935	<i>26,475</i>		83,823
Pest Control Standby	14,000	445	3,370	_	11,578
Total Availability (Tax Roll)	209,000	5,073	50,302		154,057
TOTAL RATE REVENUE	4,621,927	366,019	336,479		3,594,697
OTHER INCOME					
Penalties & Fees	15,000	2,473	1,250		44,357
Leased BPA Agreement	31,064	15,705	7,766		33,744
1% Property Assessments	63,000	2,078	15,163		46,289
Interest Income (LAIF)	15,000	-	-		2,512
Gain on Asset Sold		7,500		5th Wheel	
Groundwater Management Income (see GWM Detail)	116,333	5,511	326		7,677
TOTAL OTHER INCOME	240,397	33,267	25,755		142,078
GROSS INCOME	4,862,324	399,286	362,234	_	3,736,775



Borrego Water District Operating Budget Analysis 03/01 to 03/31/22

03/01 (0 03/31/22				
	Budgeted FY2022	Actual Mar FY2022	Projected Mar FY2022	Year to Date FY2022
ENSES			F12022	
OPERATING EXPENSES				
Operations & Maintenance Expense				
R&M Water	250,000	10,814	20,833	160,288
R&M WWTF	120,000	126	10,000	35,155
Telemetry	5,000	-	417	7,061
Trash Removal	6,000	477	500	4,943
Vehicle Expense	18,000	349	1,500	28,205
Fuel & Oil	35,000	4,736	2,917	30,593
Lab/Testing	30,000	5,343	2,500	25,641
Permit Fees	36,500	3,343	3,042	33,339
Pumping Electricity	325,000	37,674	16,413	308,444
Total Operations & Maintenance Expense	825,500	59,520	58,121	639,667
Professional Services	823,300	39,320	30,121	039,007
Accounting (Tax & Debt Filings)	4,300	_		1,005
	21,077	_		7,194
Air Quality Study		_		(21,766)
Contra - Air Quality Study (BVEF Contribution) Payroll Services	(10,888)	276	250	3,034
Audit Fees	3,100	270	230	
	19,500	2,761	2 000	20,480
IT & Cyber Security	35,000	2,761	2,900	36,187
Financial Consulting	80,000	200	6,666	15,121
Engineering (Dudek)	22,500	360	1,875	35,348
Legal Services - General	60,000	3,673	5,000	48,426
Prop 68 Grant Expenses	60.000	42,209	5.000	107,356
Advocacy	60,000	5,000	5,000	45,000
Total Professional Services	294,589	54,279	21,691	297,384
Insurance Expense	66.000			74 024
ACWA/JPIA Program Insurance	66,000	-		71,031
ACWA/JPIA Workers Comp	18,000			8,273
Total Insurance Expense	84,000	-	-	79,304
Debt Expense				
Compass Bank Note 2018A/B - Principal	303,538	-		314,537
Compass Bank Note 2018A/B - Interest	85,000	-		39,779
2021 Bond Cap One - Principal	172,500	-		182,000
2021 Bond Cap One - Interest	184,850			171,763
Total Debt Expense	745,887	-	-	708,079
Personnel Expense				
Board Meeting Expense	23,000	2,694	1,920	19,090
Salaries & Wages	1,050,000	91,792	87,500	808,793
Contra Account - Salaries & Wages	(58,540)	(5,173)	(4,878)	(67,263)
Contract Labor/Consulting	10,000	-	833	-
Payroll Taxes	28,000	2,200	2,333	22,526
Benefits - Medical	255,000	22,149	21,250	199,168
Benefits - CalPERS	210,000	8,543	12,273	143,502
Trainings & Conferences	18,000	490	1,500	4,887
Uniforms	7,000	745	583	5,780
Safety Compliance & Emergency Prep	5,000	227	417_	2,777
Total Personnel Expense	1,547,460	123,666	123,731	1,139,260



Borrego Water District Operating Budget Analysis 03/01 to 03/31/22

OPERATING EXPENSES (Con't)	Budgeted FY2022	Actual Mar FY2022	Projected Mar FY2022	Year to Date FY2022
Office Expense				
Office Supplies	24,000	646	2,000	13,351
Office Equipment	50,000	1,725	4,167	29,931
Postage & Freight	15,000	2,518	1,250	10,857
Property Tax	3,000	-		2,618
Telephone Expense	20,000	2,115	1,667	16,663
Dues & Subscriptions (ACWA/AWWA)	23,000	222	1,917	16,523
Printing & Publication	5,000	210	417	1,576
Office/Shop utilities	6,500	124_	542	5,593
Total Office Expense	146,500	7,559	11,958	97,113
TOTAL OPERATING EXPENSES	3,643,936	245,024	220,002	2,960,807
GROUNDWATER MANAGEMENT EXPENSES (see GWM Detail)			
Pumping Fees	123,578	-		24,888
GWM Expense	55,000	-	4,500	861
Legal Expense	250,000	-	20,000	9,344
Watermaster Expense	24,000	18,894	2,000	41,728
Database Hosting (Dudek)	15,175	-	1,265	-
Misc/Contingency	-	-		-
TOTAL GROUNDWATER MGMT EXPENSES	467,753	18,894	27,765	76,821
TOTAL EXPENSES	4,111,689	263,918	247,767	3,037,628
NET INCOME	750,635	135,368	114,467	764,293



Borrego Water District Cash CIP Budget Analysis 03/01 to 03/31/22

	Budgeted FY2022	Actual Mar FY2022	Year to Date FY2022
PITAL IMPROVEMENT PROJECTS (CIP)			
CASH FUNDED CIP			
Water Projects			
Production Well ID5-15	-	-	549,413
Bending Elbow Pipeline	300,000	-	278,179
Double OO/Frying Pan Pipeline	200,000	-	8,791
BVR Pipeline - To be reimbursed from SDGE	-	111	153,290
Contra - Reimbursement from SDGE		(122,951)	(175,875)
Facilities Maintenance	65,000	-	13,700
Well 10 Filling Station - To be reimbursed	-	-	944
Contra - Reimbursement from OWS	-	-	(1,883)
Contingency - Management, Consulting, Labor	40,000	-	1,944
Emergency System Repairs	60,000		3,106
Total Water Projects	665,000	(122,839)	742,689
Sewer Projects			
BSRd. Gravity Main	-	-	71,161
Manhole Refurbishments	45,150	-	-
Oxygen Injection System	-	-	5,309
WWTP Monitoring Wells	-	-	1,791
Contingency - Management, Consulting, Labor	18,540	-	-
Total Sewer Projects	63,690	-	76,234
Short Lived Asset Replacements			
Main Server Replacement	28,000	-	7,474
Well ID4-11 Rehab	400,000	-	194,113
Well 12 Rehab		14,940	
Well ID1-16	165,000	-	-
Well ID5-5 Electrical Rebuild		17,026	29,671
RAS Pumps	60,000	· -	-
Trash Pump	15,000	-	-
Trailer Mounted Vacuum Unit	100,000	76,185	90,634
Track Skid Steer	125,000	· -	· -
Booster Station 3 Upgrades		-	9,538
Total Short Lived Assets	893,000	108,150	346,370
CASH FUNDED CIP TOTAL	1,651,690	(14,689)	954,496
TAL INCOME AFTER CASH FUNDED CIP (see Cash Flow)	(901,055)	- 150,057	(190,203)



Borrego Water District Grant/Bond Funded CIP Budget Analysis 03/01 to 03/31/22

	Budgeted FY2022	Actual Mar FY2022	Year to Date FY2022
GRANT FUNDED CIP			
Water Projects- DWR Grant Net \$2M			
Twin Tanks	800,000	3,703	7,792
Wilcox Diesel Motor	100,000	-	-
Indian Head Reservoir Replacement	450,000	-	-
Recoat Rams Hill Tank #2	554,040	-	-
Total Water Projects - Water Reservoirs Grant	1,904,040	3,703	7,792
Sewer Projects - DWR Grant - \$788,912			
WWTP Upgrade/Rehabilitation	788,912	28,126	441,143
Total Sewer Projects	788,912	28,126	441,143
TOTAL GRANT FUNDED CIP	2,692,952	31,829	448,934
GRANT FUNDS RECEIVED TO DATE			
DWR Water Grant	\$2M	-	-
DWR Sewer Grant	788,912	<u>-</u> _	73,926
TOTAL GRANT FUNDS RECEIVED TO DATE	2,788,912	-	73,926



Borrego Water District Goundwater Management Budget Analysis 03/01 to 03/31/22

	Budgeted FY2022	Actual Mar FY2022	Projected Mar FY2022		Year to Date FY2022
GROUNDWATER MANAGEMENT INCOME					
Reimbursements due thru Stipulation	113,333	4,131	-		5,317
Meter Reading Services Income	3,000	1,381			2,360
TOTAL GROUNDWATER MANAGEMENT INCOME	116,333	5,511	-		7,677
GROUNDWATER MANAGEMENT EXPENSES					
Pumping Fees	123,578	-	-		24,888
GWM Expense	55,000	-	4,583		861
Legal Expense	250,000	-	20,833		9,344
Watermaster Expense	24,000	18,894	2,000	Dudek/BBK	41,728
Database Hosting (Dudek)	15,175		1,265		<u> </u>
TOTAL GROUNDWATER MGMT EXPENSES	467,753	18,894	28,681		76,821
NET GROUNDWATER MANAGEMENT EXPENSES PAID	351,420	(13,382)	(28,681)		(69,144)



Borrego Water District Cash Flow Analysis 03/01 to 03/31/22

C11 1002	03/01 to 03/31/22						
			A	Actual Februar	y FY2022		
Cash Flov	ws from Operating Activities					-	
	Income Provided by Operating Activities			136,700			
	Decrease in Accounts Receivable			29,485			
	Increase in Accounts Payable			(709,803)			
	Increase in Inventory			(16,822)			
Net	Cash Provided by Operating Activities			\$	(560,440)		
Cash Flov	ws from Groundwater Management Activities						
Net	Cash Paid for Groundwater Management Activities			\$	(13,382)		
Cash Flov	ws from Non-Operating Activities						
	Other Income Received			12,051			
Net	Cash Provided by Other Income			\$	12,051		
Cash Flov	ws from Capital Improvement Activities						
	All CIP Activities (Cash + Grant + Bond)			(17,141)			
	Grant Monies Received			-			
	Decrease in Bond Account AP			(285,584)			
Net	Cash Paid for Capital Improvements			\$	(302,725)		
Cash and	Reserves at Beginning of Period					\$	7,104,603
Net Char	ge in Cash			\$	(293,329)		
Cash and	Reserves at End of Period					\$	6,811,274
Res	tricted Reserves at End of Period		\$	789,453			
Unr	restricted Reserves at End of Period		\$	6,021,821			
	Water Reserves Portion	<i>\$0</i>					
	Sewer Reserves Portion	<i>\$0</i>					
	Non-218 Reserves Portion	\$246,289					
Fiscal Yea	ar Reserves Target					\$	7,401,787
Fiscal Yea	ar Reserves Surplus/Shortfall					\$	(590,513)
2021 Bor	nd Funds Balance at Beginning of Period					\$	1,872,400
Net	Change in Bond Funds			\$	(285,584)		
2021 Bor	nd Funds Balance at End of Period					\$	1,586,816



657 1962	BALANCE SHEET March 31, 2022 (unaudited)		BALANCE SHEET February 28, 2022 (unaudited)			MONTHLY CHANGE (unaudited)
ASSETS						
CURRENT ASSETS						
Cash and cash equivalents	\$	8,952,540.45	\$	9,527,769.74	\$	(575,229.29)
Accounts receivable from water sales and sewer charges	\$	659,434.43	\$	688,919.26	\$	(29,484.83)
Inventory	\$	150,177.38	\$	133,355.15	\$	16,822.23
TOTAL CURRENT ASSETS	\$	9,912,329.64	\$	10,483,399.30	\$	(571,069.66)
RESTRICTED ASSETS						
Debt Service: Unamortized bond issue costs	\$	125,185.22	Ф	125,185.22	Ф	
Viking Ranch Refinance issue costs	φ \$	(59,801.23)		(59,801.23)		-
Deferred Outflow of Resources-CalPERS	\$	256,166.00	\$	256,166.00	\$	-
Total Debt service	\$	321,549.99	\$	321,549.99	\$	-
Trust/Bond funds:						
Investments with fiscal agent -CFD 2017-1	\$	678,425.53	\$	678,425.53	\$	_
Total Trust/Bond funds	\$	678,425.53	\$	678,425.53	\$	_
	*		*	•	Ψ	
TOTAL RESTRICTED ASSETS	\$	999,975.52	\$	999,975.52		
UTILITY PLANT IN SERVICE						
Land	\$	2,316,233.53	\$	2,316,233.53	\$	-
Flood Control Facilities	\$	4,287,340.00	\$	4,287,340.00	\$	
Capital Improvement Projects	\$	2,675,164.12	\$	2,492,863.66	\$	182,300.46
Bond funded CIP Expenses	\$	2,255,542.46	\$	2,255,542.46	\$	-
Sewer Facilities	\$	6,226,548.11	\$	6,226,548.11	\$	-
Water facilities General facilities	\$ \$	15,309,185.96	\$ \$	15,309,185.96 1,006,881.07	\$ \$	-
Equipment and furniture	φ \$	1,006,881.07 612,099.10	φ \$	612,099.10	Ф \$	-
Vehicles	\$	687,296.74	\$	701,746.47	\$	(14,449.73)
Accumulated depreciation	\$	(13,904,350.07)	\$	(13,904,350.07)	\$	(14,443.73)
NET UTILITY PLANT IN SERVICE	\$	21,471,941.02	<u> </u>	21,304,090.29	\$	167,850.73
	·	, ,	·	,,	·	,,,,,,,,,,,,,,,,,,,,,,,,,,,,,,,,,,,,,,,
OTHER ASSETS		40= 00= ==	_	40=06		
Water rights -ID4	\$	185,000.00	\$	185,000.00	\$	-
TOTAL OTHER ASSETS	\$	185,000.00	\$	185,000.00		
TOTAL ASSETS	\$	32,569,246.18	\$	32,972,465.11	\$	(403,218.93)



Balance sheet continued

Balance sheet continued CST 1967.		BALANCE SHEET March 31, 2022 (unaudited)		BALANCE SHEET February 28, 2022 (unaudited)		MONTHLY CHANGE (unaudited)
LIABILITIES						
CURRENT LIABILITIES PAYABLE FROM CURRENT ASSETS						
Accounts Payable	\$	46,540.12	- 1	729,747.98		(683,207.86)
Accrued expenses	\$	219,903.11	\$	219,903.11	\$	-
Deposits	\$	337,152.33	\$	360,023.94	\$	(22,871.61)
TOTAL CURRENT LIABILITIES PAYABLE	\$	603,595.56	\$	1,309,675.03	\$	(706,079.47)
FROM CURRENT ASSETS						
CURRENT LIABILITIES PAYABLE FOM RESTRICTED ASSETS						
Debt Service:						
Accounts Payable to CFD 2017-1	\$	678,425.53	\$	678,425.53	\$	_
TOTAL CURRENT LIABILITIES PAYABLE	\$	678,425.53	\$	678,425.53	\$	_
FROM RESTRICTED ASSETS	•	0.0,120.00	•	0.0,.20.00	Ψ	
LONG TERM LIABILITIES						
2018A & 2018B Refinance ID4/Viking Ranch	\$	1,928,800.28	\$	1,928,800.28	\$	-
2021 Installment Purchase Agreement	\$	7,508,930.00	\$	7,508,930.00	\$	-
Net Pension Liability-CalPERS	\$	935,284.00	\$	935,284.00	\$	-
Deferred Inflow of Resources-CalPERS	\$	18,973.00	\$	18,973.00	\$	-
TOTAL LONG TERM LIABILITIES	\$	10,391,987.28	\$	10,391,987.28	\$	-
TOTAL LIABILITIES	<u>\$</u>	11,674,008.37	<u>\$</u>	12,380,087.84	\$	(706,079.47)
FUND EQUITY						
Contributed equity	\$	9,611,814.35		9,611,814.35	\$	-
Retained Earnings:	\$	11,283,423.46	\$	10,980,562.92	\$	302,860.54
TOTAL FUND EQUITY	<u>\$</u>	20,895,237.81	\$	20,592,377.27	\$	302,860.54
TOTAL LIABILITIES AND FUND EQUITY	\$	32,569,246.18	\$	32,972,465.11	\$	(403,218.93)

To: BWD Board of Directors

From: Jessica Clabaugh

Subject: Consideration of the Disbursements and Claims Paid

Month Ending March 31, 2022



dor disbursements paid during thi	s period:	\$	1,112,000.89
Significant items:			
ВМА	COVID Arrears Grant Reimbursement	\$	8,030.96
PNC Bank	Debt Service Payment	\$	33,865.25
CalPERS	Employee Retirement Benefits	\$	8,543.09
Employee Health Benefits	Medical JPIA & AFLAC	\$	22,148.90
Ramona Disposal	Garbage Collection	\$	4,099.27
San Diego County - APCD	Permit for Wilcox Well	\$	1,532.00
SC Fuels	Fuel For District Vehicles	\$	5,984.51
SDGE	Payment on February Usage	\$	38,011.00
Capital Projects/Fixed Asset (Outlays:		
American Backflow	Parts for Backflow Repairs	\$	10,537.11
Brax Company	BOND - ID5-15 Electrical, Manifold, Pump	\$	260,781.00
Brax Company	Wilcox Well repair	\$	12,071.00
Bunten, ML	ID5-5 Electric Panel Reprogram	\$	1,225.00
Ditch Witch West	Vacuum Unit Purchase	\$	76,184.58
Dudek	TAC	\$	17,372.50
Dudek	Rams Hill Water Supply (Reimbursed by RH)	\$	360.00
Dudek	DWR Grant Support	\$	25,338.75
Megan Wylie	Prop 68 Grant Support	\$	16,870.50
McCalls Meters	Meters for Inventory	\$	5,970.52
Metro Builders	WWTP Rehab Project	\$	291,982.60
Pacific Pipeline Supply, Inc.	Inventory	\$	4,377.85
Pacific Pipeline Supply, Inc.	WWTP Supplies	\$	1,517.81
Pacific Pipeline Supply, Inc.	SDGE Pipeline	\$	25,257.00
Rove Engineering	BOND Bending Elbow Pipeline	\$	24,803.61
Total Professional Services for	or this Period:		
BBK	General -February Invoices	\$	5,391.28
BBK	Watermaster	\$	1,257.00
BBK	Advocacy	\$	5,000.00
Raftelis Financial Consultants	Missed October Billing	\$	1,925.00
SpringBrook	Cloud Migration/Annual Fees	\$	11,651.00
oll for this Period:			
Gross Payroll		\$	91,791.83
Employer Payroll Taxes and AD	P Fee	_\$_	2,475.97
Total		\$	94,267.80

Accounts Payable

Checks by Date - Summary



Check	Vendor	Check Date	Check
1000	BRAX COMPANY, INC.	03/02/2022	260,780.69
1001	ROVE ENGINEERING, INC	03/02/2022	24,803.61
35084	AFLAC	03/02/2022	1,283.60
35085	AMERICAN LINEN INC.	03/02/2022	574.80
35086	AT&T MOBILITY	03/02/2022	790.33
35087	AT&T-CALNET 3	03/02/2022	546.66
35088	BORREGO SUN	03/02/2022	70.00
35090	CONTROL SYSTEMS ENGINEERING INC	03/02/2022	605.00
35091	JAMES HORMUTH DE ANZA TRUE VALU	03/02/2022	226.75
35092	GRAINGER	03/02/2022	45.73
35093	McCALLS METERS,INC	03/02/2022	5,970.52
35094	PACIFIC PIPELINE SUPPLY INC	03/02/2022	25,527.02
35096	SAN DIEGO GAS & ELECTRIC, CP11W1	03/02/2022	34,042.13
35097	SC FUELS	03/02/2022	1,499.72
35098	SPRINGBROOK HOLDING COMPANY LLC	03/02/2022	11,650.55
35099	TRAVIS PARKER	03/02/2022	2,495.00
35100	UNDERGROUND SERVICE ALERT	03/02/2022	29.70
35101	BRAX COMPANY, INC.	03/02/2022	12,070.51
35102	AIR POLLUTION CONTROL DISTRICT, SA	03/09/2022	716.00
35103	BABCOCK LABORATORIES	03/09/2022	581.03
35104	BEST BEST & KRIEGER ATTORNEYS AT	03/09/2022	11,648.28
35105	BORREGO AUTO PARTS & SUPPLY CO	03/09/2022	850.21
35106	BORREGO MINISTERS ASSOCIATION	03/09/2022	4,967.70
35107	COUNTY OF SAN DIEGO DEPT ENVIRON	03/09/2022	1,532.00
35108	DISH	03/09/2022	71.77
35109	GRAINGER	03/09/2022	17.88
35110	HOME DEPOT CREDIT SERVICES	03/09/2022	1,109.87
35111	LABOR COMPLIANCE CONSULTANTS OF	03/09/2022	1,600.00
35112	METRO BUILDERS & ENGINEERS GROUP	03/09/2022	291,982.60
35113	PACIFIC PIPELINE SUPPLY INC	03/09/2022	1,517.81
35114	WENDY QUINN	03/09/2022	450.00
35115	RAMONA DISPOSAL SERVICE	03/09/2022	4,099.27
35116	SAN DIEGO GAS & ELECTRIC, CP11W1	03/09/2022	3,969.10
35117	STAPLES CREDIT PLAN	03/09/2022	65.74
35118	STAPLES CREDIT PLAN	03/09/2022	170.75
35119	ZITO MEDIA	03/09/2022	275.75
35120	BORREGO SUN	03/09/2022	70.00
35121	MANUEL MARIN	03/09/2022	227.00
35122	DEBBIE MORETTI	03/09/2022	140.00
35123	PACIFIC PIPELINE SUPPLY INC	03/09/2022	2,895.66
35124	BORREGO MINISTERS ASSOCIATION	03/14/2022	3,063.26
35125	LUPE'S GARDENING MAINTENANCE INC	03/14/2022	585.00
35126	OCEANUS BOTTLED WATER, INC	03/14/2022	53.25
35127	RAFTELIS FINANCIAL CONSULTANTS, IN	03/14/2022	1,925.00
35128	U.S.BANK CORPORATE PAYMENT SYS	03/14/2022	15,928.90
35129	XEROX FINANCIAL SERVICES	03/14/2022	365.28
35130	VERIZON WIRELESS	03/15/2022	275.41

35131	ABILITY ANSWERING/PAGING SER	03/15/2022	230.00
35132	MEDICAL ACWA-JPIA	03/15/2022	24,653.32
35133	A-1 IRRIGATION, INC.	03/15/2022	69.66
35134	AMERICAN BACKFLOW SPECIALTIES	03/15/2022	10,537.11
35135	BUSY BEES LOCKS & KEYS, INC	03/15/2022	56.35
35136	CASH	03/15/2022	300.00
35137	PACIFIC PIPELINE SUPPLY INC	03/15/2022	4,377.86
35138	SPRINGBROOK HOLDING COMPANY LLC	03/15/2022	984.50
35139	STATE WATER RESOURCE CONTROL BC	03/15/2022	90.00
35140	DITCH WEST WEST	03/17/2022	76,184.58
35141	AFLAC	03/23/2022	1,283.60
35142	AIRGAS USA,LLC	03/23/2022	134.40
35143	BORREGO SUN	03/23/2022	70.00
35144	M & L BUNTEN	03/23/2022	1,225.00
35145	DUDEK	03/23/2022	43,071.25
35146	SC FUELS	03/23/2022	2,861.23
35147	MEAGAN WYLIE	03/23/2022	16,870.50
35148	PNC BANK, N.A.	03/23/2022	33,865.25
35149	BRAX COMPANY, INC.	03/28/2022	14,418.14
35150	REX HARVEY	03/28/2022	175.00
35151	OCEANUS BOTTLED WATER, INC	03/28/2022	45.50
35152	RAMONA DISPOSAL SERVICE	03/28/2022	4,099.27
35153	SAN DIEGO GAS & ELECTRIC, CP11W1	03/28/2022	37,797.72
35154	SC FUELS	03/28/2022	1,623.28

Report 1,009,190.36

To: BWD Board of Directors
From: Jessica Clabaugh

Subject: Consideration of Watermaster related Income and Expenses for FY22

Month Ending March 31, 2022



				Net Payme	ments during this Period			18,052.87
Date	Name Description			Income		Expense		Year To Date
7/31/2021	ВВК	Correspondance Re: Stipulation			\$	153.50	\$	(153.50)
7/31/2021	Borrego Springs Watermaster	July Meter Reading Services	\$	326.46			\$	172.96
8/31/2021	BBK	Stipulation Items			\$	4,671.20	\$	(4,498.24)
8/31/2021	ACWA	RFP-Interim Legal (from 2020)			\$	475.00	\$	(4,973.24)
9/30/2021	BBK	Stipulation Items			\$	3,610.35	\$	(8,583.59)
9/30/2021	Borrego Springs Watermaster	WY21 Meter Read Billing			\$	2,002.70	\$	(10,586.29)
9/30/2021	Borrego Springs Watermaster	Sept Meter Reading Services	\$	326.46			\$	(10,259.83)
10/20/2021	Borrego Springs Watermaster	WY22 Meter Read Billing			\$	2,002.70	\$	(12,262.53)
10/25/2021	Mc Calls Meters	Meters for Wells (reimbursible)			\$	2,250.00	\$	(14,512.53)
10/31/2021	BBK	Stipulation and WM Accounting			\$	1,006.11	\$	(15,518.64)
11/30/2021	BBK	Stipulation Items			\$	1,736.35	\$	(17,254.99)
12/31/2021	Dudek	TAC			\$	8,461.25	\$	(25,716.24)
12/31/2021	BBK	Stipulation and Grant Items			\$	1,605.13	\$	(27,321.37)
1/18/2022	Borrego Springs Watermaster	Reassignment of Stipulation Cost	\$	1,186.00			\$	(26,135.37)
1/31/2022	BBK	Stipulation and TAC			\$	2,287.60	\$	(28,422.97)
2/28/2022	BBK	Stipulation and TAC			\$	1,257.50	\$	(29,680.47)
3/23/2022	Dudek	TAC			\$	17,372.50	\$	(47,052.97)
3/31/2022	BBK	Stipulation and TAC			\$	1,220.70	\$	(48,273.67)
3/31/2022	Kendalls	EWG Lunch (West Yost to reimbu	rse)		\$	300.71	\$	(48,574.38)
3/31/2022	Borrego Springs Watermaster	Mar Meter Reading Billing	\$	841.04			\$	(47,733.34)

ITEM IV.B
Water and Wastewater Operations Report:

March 2022





BORREGO WATER DISTRICT

RAMS HILL WASTEWATER TREATMENT FACILITY 4861 Borrego Springs Rd, BORREGO SPRINGS, CA 92004 (760) 767-5806 FAX (760) 767-5994

04//02/2022

CALIFORNIA REGIONAL WATER QUALITY CONTROL BOARD – REGION 7 73-720 FRED WARING DR. SUITE 100 PALM DESERT, CA. 92260

Attn: Adriana Godinez/WRCE

RE: MARCH 2022 Borrego Springs WWTP

Dear Adriana,

Please find attached the MARCH 2022 monthly monitoring reports and Lab results for Borrego springs district WWTP.

We are pleased to inform you that there's no known violations for this month.

If you have any questions please contact ROGELIO MARTINEZ/WT-III. (760)419-2764.

Thoula Not

Respectfully,

Rogelio Martinez/ water plant operator III

CC: Geoff Poole/GM

MONTHLY REPORT: R.H.W.T.F

MONTH: MARCH

YEAR: 2022

BORREGO WATER DISTRICT,
RAMS HILL WASTEWATER TREATMENT FACILITY,

4861 BORREGO SPRINGS ROAD,

BORREGO SPRINGS, CA 92004

760-767-5806; phone

760-767-5994; fax

COMMENTS: THERE ARE NO SPILLS TO REPORT FOR MARCH 2022; THE FLOW REPORT IS ATTACHED.

Submitted by: ROGELIO MARTINEZ/BWD TO: GEOFF POOLE/BWD;

04/01/2022

	THE HEAT DATIN ELOIS	CAL	TOTAL FLOW CA	.1
MAR 2022		GAL.	TOTAL FLOW GA 70876000 GAL	ıL.
1	64000 GAL			
2	67000 GAL		70944000 GAL	
3	72000 GAL		71016000 GAL	
4	80000 GAL		71096000 GAL	
5	82000 GAL		71178000 GAL	
6	83000 GAL		71262000 GAL	
7	73000 GAL		71335000 GAL	
8	67000 GAL		71402000 GAL	
9	73000 GAL		71550000 GAL	
10	73000 GAL		71623000 GAL	
11	75000 GAL		71625000 GAL	
12	83000 GAL		71708000 GAL	
13	88000 GAL		71796000 GAL	
14	74000 GAL		71870000 GAL	
15	72000 GAL		71942 0 00 GAL	
16	71000 GAL		72013000 GAL	
17	76000 GAL		72090000 GAL	
18	75000 GAL		72165000 GAL	
19	87000 GAL		72252000 GAL	
20	88000 GAL		72340000 GAL	
21	79000 GAL		72419000 GAL	
22	74000 GAL		72494000 GAL	
23	82000 GAL		72576000 GAL	
24	76000 GAL		72652000 GAL	
25	79000 GAL		72731000 GAL	
26	83000 GAL		72814000 GAL	
27	88000 GAL		72906000 GAL	
28	78000 GAL		72984000 GAL	
29	82000 GAL		73092000 GAL	
30	78000 GAL		73170000 GAL	
31	75000 GAL		73245000 GAL	



MARCH 2022

WASTEWATER OPERATIONS REPORT

There's no know problems with wastewater system at the moment:

Rams Hill Wastewater Treatment Facility serving ID-1, ID-2 and ID-5 Total Cap. 0.25 MGD (million gallons per day):

Average flow:

77323 (gallons per day)

Peak flow:

88000 gpd SUNDAY, MARCH 27- 2022

CALIFORNIA REGIONAL WATER QUALITY CONTROL BOARD **COLORADO RIVER BAIS REGION**

WDID NO.: 7A 37 0125 001 ORDEF NO.; R7-201 9-0015

MONITORING AND REPORTING **BORREGO WATER DISTRICT - RAMS HILL WWTF**

> MONTH: MARCH 2022 YEAR:

REPORTING FREQUE CIES: MONTHLY

MANDOL

MARCH											
TYPE OF SAMPLE:		INFLUENT	PONDS								
CONSTITUENTS:	Flow	BOD	TSS	DO	pН	Freeboard					
FREQUENCY:	Daily	Monthly	Monthly	Twice Monthly	Twice Monthly	Twice Monthly					
DESCRIPTION:	Measurement	Grab	Grab	Grab	Grab	Measurement					
UNITS:	gpd	mg/L	mg/L	mg/L	s.u.	ft					
REQUIREMENTS		<u> </u>									
30-DAY MEAN:			·								
MAXIMUM:	1										
MINIMUM:											
DATE OF SAMPLE	MARCH										
1	64000										
2	67000	58	120	8.05	7.95	3.5					
3	72000										
4	80000										
5	82000										
6	83000										
7	73000										
8	67000										
9	73000										
10	73000										
11	75000										
12	83000										
13	88000										
14	74000										
15	72000			8.00	7.96	3.5					
16	71000										
17	76000										
18	75000										
19	87000										
20	88000										
21	79000										
22	74000										
23	82000										
24	76000					,					
25	79000										
26	83000										
27	88000										
28	78000										
29	82000										
30	78000										
31	75000										
30-DAY MEAN	77323	58	120	8.03	7.96	3.5					
MAXIMUM	88000	58	120	8.05	7.96	3.5					
MINIMUM	64000	58	120	8.00	7.95	3.5					

I declare under the penalty of law that I personally examined and am familiar with the information submitted in this document, and that based on my inquiry of those individuals immediately responsible for obtaining the information, I believe that the information is true, accurate, and complete. I am aware that there are significant penalties for submitting false information, including the possibility of fine and imprisonment for knowing violations.

1

CALIFORNIA REGIONAL WATER QUALITY CONTROL BOARD COLORADO RIVER BAIS REGION

WDID NO.: **7A 37 0125 001**ORDER NO.; **R7-** 2019-0015

MONITORING AND REPORTING BORREGO WATER DISTRICT - RAMS HILL WWTF

MONTH: ___ YEAR: MARCH 2022

REPORTING FREQUENCY MONTHLY

MARCH

MARCH											
TYPE OF SAMPLE:	EFFLUENT BOD TSS SS T. Nitrogen TDS pH										
CONSTITUENTS:	BOD	TSS	SS	T. Nitrogen	TDS	pН					
FREQUENCY:	Twice Monthly	Twice Monthly	Twice Monthly	Twice Monthly	Twice Monthly	Twice Monthly					
DESCRIPTION:	Grab	Grab	Grab	Grab	Grab	Grab					
UNITS:	mg/L	mg/L	ml/L	mg/L	ml/L	mg/L					
REQUIREMENTS											
30-DAY MEAN:											
MAXIMUM:											
MINIMUM:											
DATE OF SAMPLE											
1											
2	0.0	5.0	0.0	7.8	510	7.84					
3											
4											
5		<u> </u>									
6											
7						ļ					
8											
9											
10	· · · · · · · · · · · · · · · · · · ·										
11											
12		···-									
13											
14	40.0	40.0	0.0	40.0	500	7.70					
15	18.0	10.0	0.0	16.0	520	7.78					
16 17											
18 19											
				 	<u> </u>						
20 21											
27											
23											
24											
25											
26											
27			 								
28			<u> </u>								
29											
30											
31				1							
30-DAY MEAN	9.0	7.5	0.0	11.9	515	7.81					
MAXIMUM	18.0	10.0	0.0	16.0	520	7.84					
MINIMUM	0.0	5.0	0.0	7.8	510	7.78					

I declare under the penalty of law that I personally examined and am familiar with the information submitted in this document, and that based on my inquiry of those individuals immediately responsible for obtaining the information, I believe that the information is true, accurate, and complete. I am aware that there are significant penalties for submitting false information, including the possibility of fine and imprisonment for knowing violations.

2

Signature:

Date

CALIFORNIA REGIONAL WATER QUALITY CONTROL BOARD COLORADO RIVER BASIN REGION

WDID NO.: **7A 37 0125 001**ORDEFNO: R **7-2019-0015**

MONITORING AND REPORTING BORREGO WATER DISTRICT - RAMS HILL WWTF

Month

MARCH 2021

REPORTING FREQUENCY: Monthly

YEAR

TYPE OF SAMPLE: Domestic Water Supply Well #11			Domestic Water Supply Well #12			
CONSTITUENTS:	TDS	PH	TDS	рH		
FREQUENCY:	Monthly	Monthly	Monthly	Monthly		
DESCRIPTION:	Grab	Grab	Grab	Grab		
UNITS:	mg/l	mg/L				
REQUIREMENTS						
30-DAY MEAN:						
MAXIMUM:						
MINIMUM:						
DATE OF SAMPLE						
1						
2			·			
3						
4						
5			· · · · · · · · · · · · · · · · · · ·			
6						
7			•			
<u>8</u> 9						
10	 					
11						
12						
13	_					
14			····			
15	320	8.2	290	8.1		
16						
17				1		
18			· · · ·			
19			****			
20						
21						
22						
23	_					
24						
25						
26						
27						
28						
29						
30						
31						
30-DAY MEAN	320	8.2	290	8.1		
MAXIMUM	320	8.2	290	8.1		
MINIMUM	320	8.2	290	8.1		

I declare under the penalty of law that I personally examined and am familiar with the information submitted in this document, and that based on my inquiry of those individuals immediately responsible for obtaining the information, I believe that the information is true, accurate, and complete. I am aware that there are significant penalties for submitting false information, including the possibility of fine and imprisonment for knowing violations.

Signature:

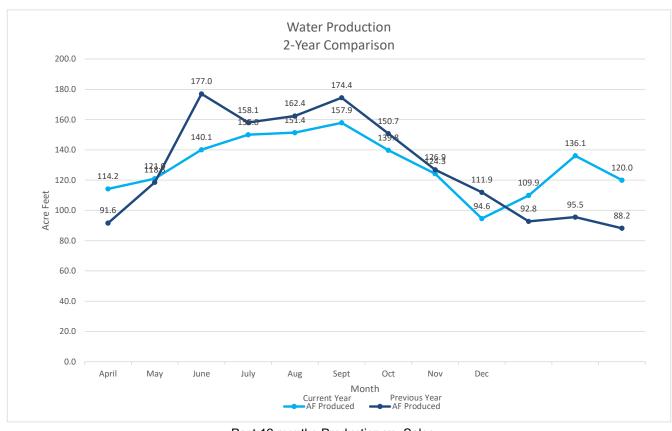
Date

ITEM IV.C Water Production/Use Records March 2022





WATER PRODUCTION SUMMARY MARCH 2021



Past 12 months Production vs. Sales

_	Apr-21	May-21	Jun-21	Jul-21	Aug-21	Sep-21	Oct-21	Nov-21	Dec-21	Jan-22	Feb-22	Mar-22
AF Used	99.9	111.4	127.4	129.1	133.8	138.0	139.0	110.1	85.3	154.3	115.8	98.6
AF Produced	114.2	121.0	140.1	150.0	151.4	157.9	139.8	124.3	94.6	109.9	136.1	120.0
% Non Rev.	12.5%	8.0%	9.1%	13.9%	11.6%	12.6%	0.6%	11.4%	9.9%	-40.4%	14.9%	17.8%

Previous 12 Months Production vs. Sales

	Apr-20	May-20	Jun-20	Jul-20	Aug-20	Sep-20	Oct-20	Nov-20	Dec-20	Jan-21	Feb-21	Mar-21
AF Used	83.4	110.4	162.5	139.2	145.6	160.4	136.0	119.3	103.2	85.5	83.3	78.1
AF Produced	91.6	118.5	177.0	158.1	162.4	174.4	150.7	126.9	111.9	92.8	95.5	88.2
% Non Rev.	9.0%	6.8%	8.2%	12.0%	10.3%	8.1%	9.8%	6.0%	7.8%	7.9%	12.8%	11.5%

Non Revenue Water Summary

Mar-22 17.8%

Avg. Past 12 Mos. 6.8% Avg. Past 24 Mos. 8.0%